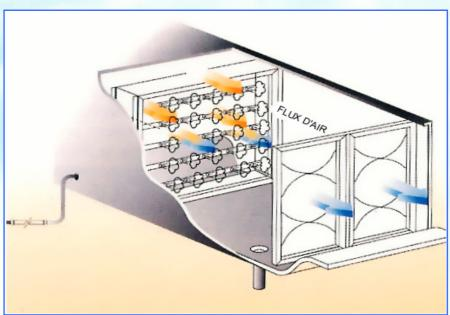


### **WATER ATOMIZER SYSTEM**





**HUMIDIFICATION - COOLING** 

IN A.H.U



### **Contents**

2 Pages

WHAT IS	BUS FOGSYSTEM	1
	BUS ultra sonic nozzle	2
	Legionnaires' disease	3
	Dimensions	4
INSTALL	ATION	
	Outside Air Handling Unit	5
	Inside Air Handling Unit	6-7
	Components	8
PROPOR	RTIONAL REGULATION CABINET	
	Identification	9
	Pneumatical scheme	10
	Wiring scheme	11
	Remote information board wiring scheme	12
MODEL \	WITH DISPLAY PANEL	13-14
	User information menu	15
	Humidification status menu	16
	Changing data menu (customer)	17
CONSUM	IPTIONS	18
ABSORB	BING DISTANCE	19-20
MAINTEN		04.00
	Nozzle maintenance	21-22
	Filtre maintenance	23
WATER	TREATMENT  Evaluation	04
	Explanation  Reverse especies	24 25
	Reverse osmose	25

**INFORMATION** 

Basic composition



Bar length on request



Manifold



Regulation cabinet

### Optional component parts



Flexible connecting hose 1m long 1/2" FF (blue & grey)



Water filter NW18 25µ 3/4"



Air filter 3/4"



Ultrasonic BUS Nozzles

### DRY AIR? HIGH TEMPERATURE? LOW QUALITY? MACHINERY STOPS?...

One solution, humidification by *FogSystem* 

The *FogSystem* enables to solve problems of hygrometry in the industries and services, at low installation and maintenance costs.

### Functionning:

The Ultrasonic nozzle BUS uses compressed air to eject water that splashes against an Ultrasonic resonator, atomising the jet of water.

Once broken down into particules, the fog is quickly absorbed by the air.

This nozzle can be used in any air flow (air handling units, air ducts, cold storage rooms, etc...)

In a cold storage room, the BUS nozzle is fixed on a bracket and located in the evaporator flow. The fog pattern must be in the air flow.



The fog is so misty that it is fastly absorbed by the air

### The Legionnaires' disease

The legionnaires' disease only occurs when there are still waters in pipes.

It is obvious that as soon as there is a demand in hygrometry on a **water compressed air ultrasonic humidifier**, the water is constantly renewed so there is no bacterium.

During the so called humidification period, the machines work without long stopping so there is no risk of bacterium in the water tank.

However, during a long stopping, there are risks (mid-season or summer time).

On the regulation cabinet is installed an automatic draining system which operates when the regulation or the system stops. All the pipes are drained out preventing the stagnation of water.

A **UV sterilizer** is installed at the manifold water inlet.

So, there is no risk of the legionnaires' desease with our BUS compressed air system if the automatic draining is correctly connected and if the UV sterilizer option is set up.

### Water qualities




Heavy WATER: nozzle maintenance compulsory

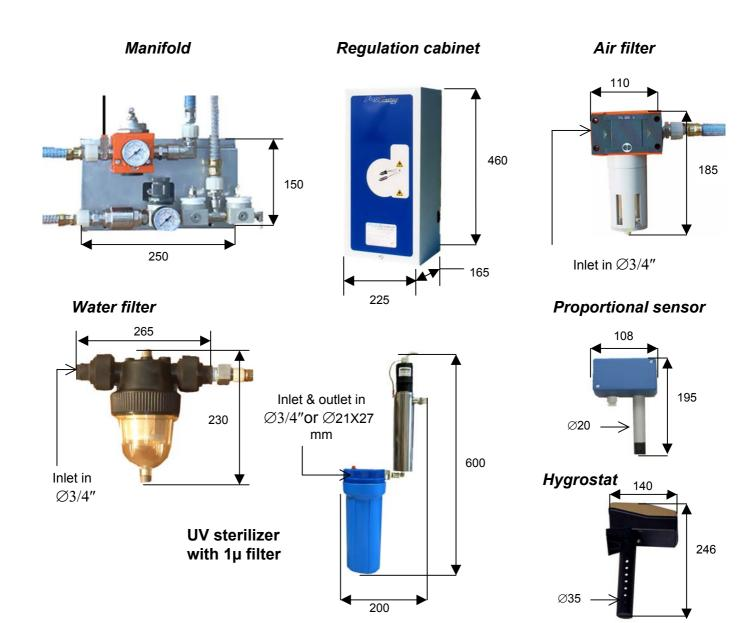
**Demineralized WATER:** nozzle maintenance not required

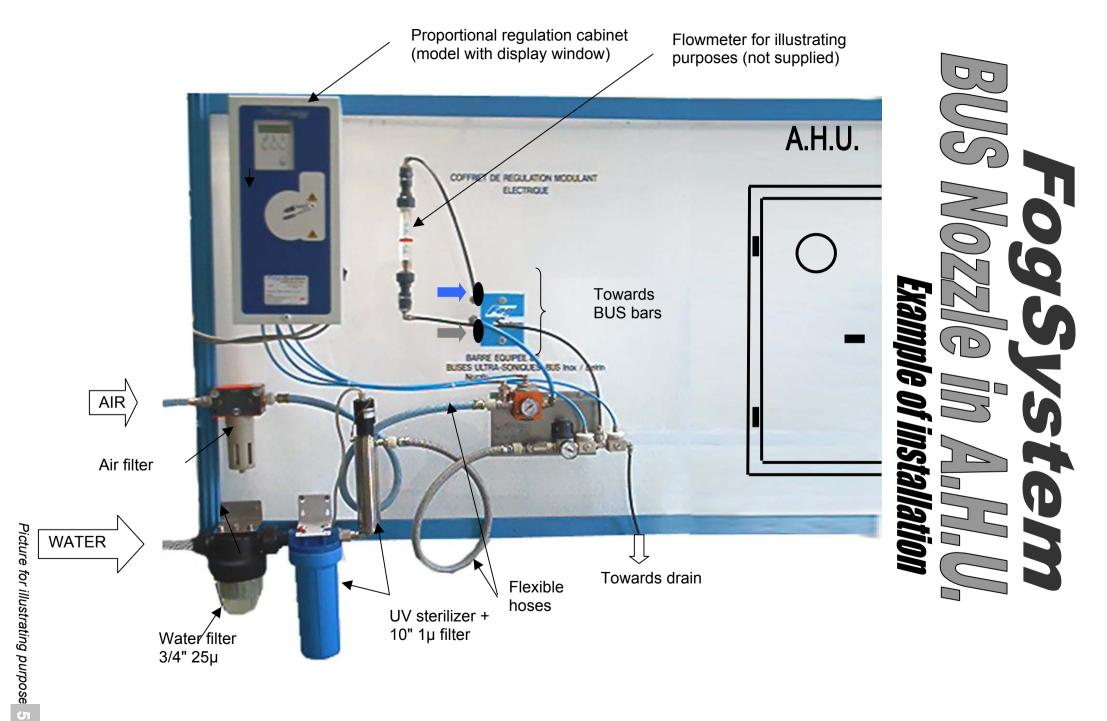
**Softened WATER**: we do not recommend the use of softened waters

Dimensions (mm)

BUS nozzle bar









### Example of installation in an AHU

Example for 1 bar





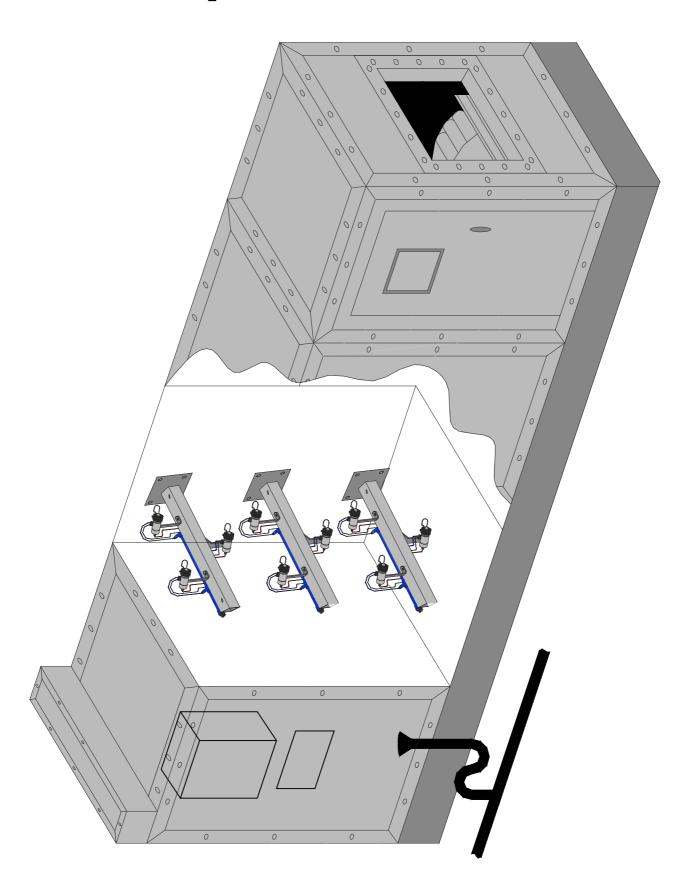
Example for 2 bars

AHU wall

Bar dimensions on request

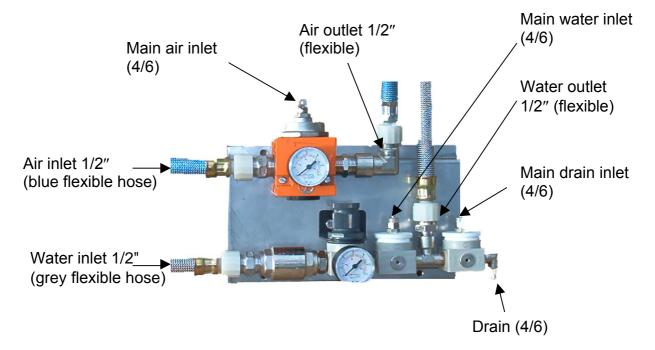
Example for 3 bars

Example of installation in a AHU

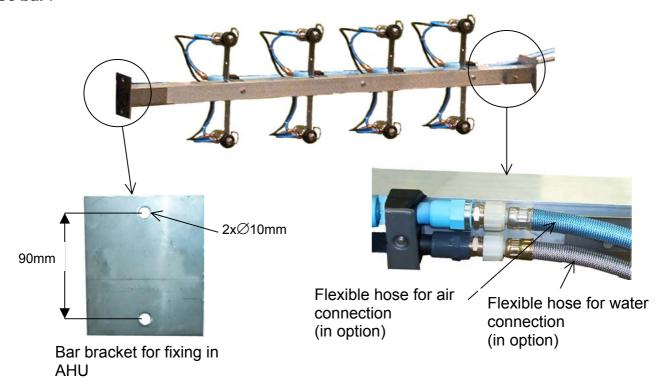


### **Components**

### Manifold



### BUS bar:

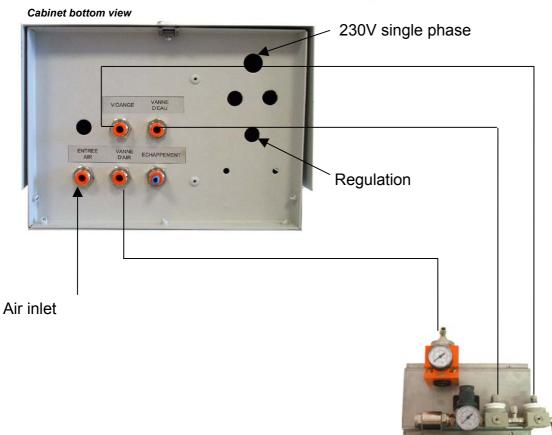


### FogSystem BUS ultrasonic nozzle for A.H.U.

### Proportional regulation cabinet

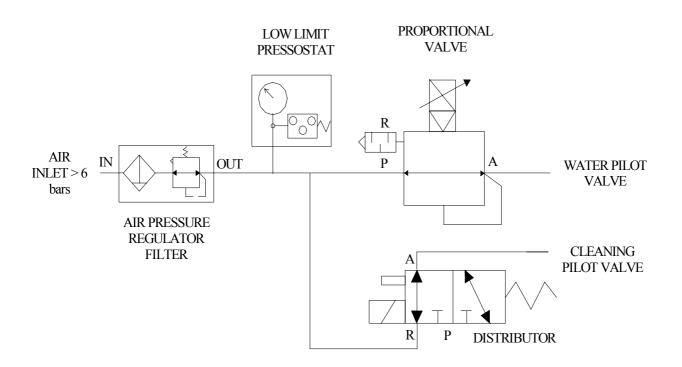
### Identification:





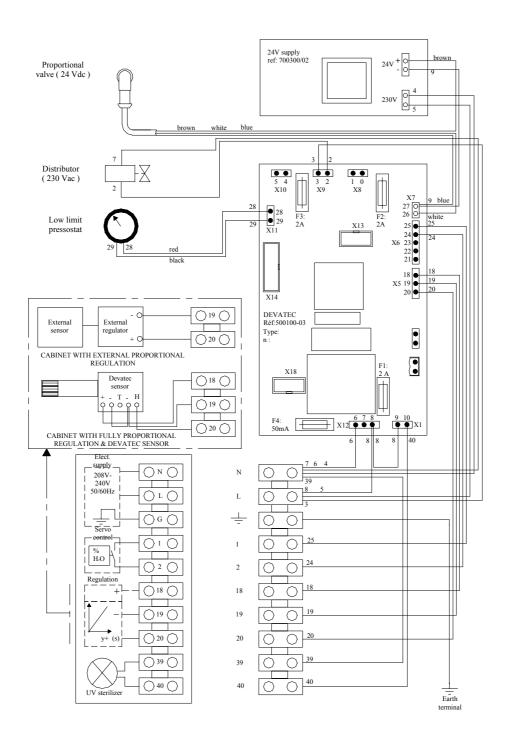
Proportional regulation cabinet

### Pneumatical scheme:



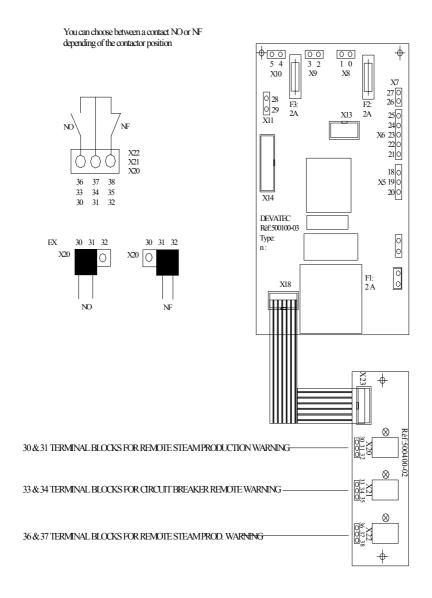
### Proportional regulation cabinet

### Wiring scheme

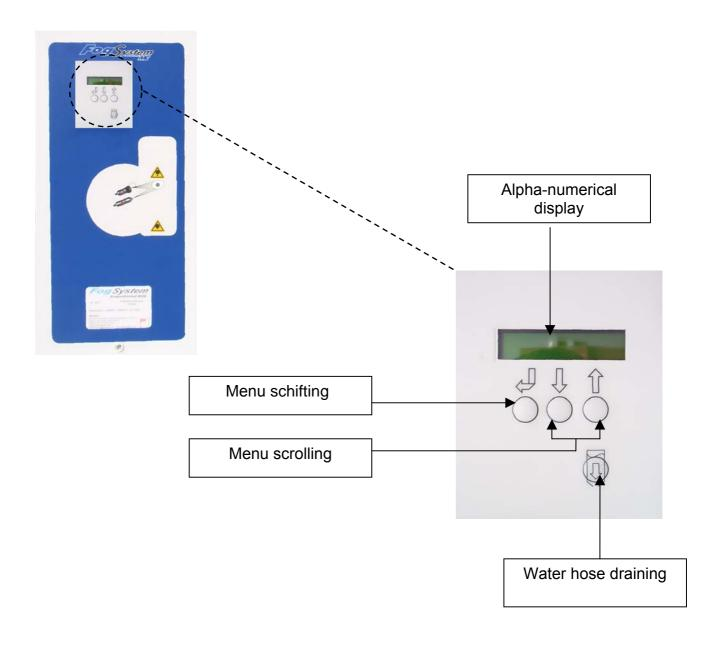


### Proportional regulation cabinet

### Remote information board wiring scheme:



### Model with display panel



Alpha-numerical display enabling to parameter and providing information on the working of the regulation cabinet



Never use solvent for cleaning the cabinet

### Model with display panel

### The display window shows the following menus:

### Humidifier status

The "User information" menu provides information on the operating status of the unit. No parameters can be changed from within this menu.

### Humidification configuration

The humidifer configuration menu provides information only regarding the unit set up. No parameters can be changed from within this menu.

### · Changing unit configuration

The "Changing Parameter System" menu allows the modification and adjustment of the operating pre-set parameters. The level 1 access code is required to gain entry.

### Alert and warning systems:



This alert is shown on the display and a red lamp is lighted on the front panel of the regulation cabinet.

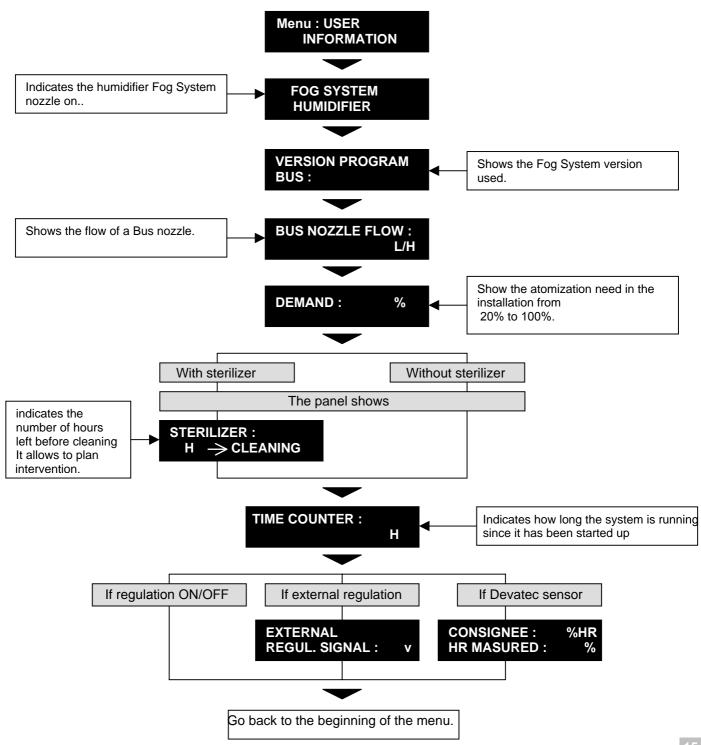
Only the red lamp is activated on the proportional regulation cabinet in case the latter is used only.

### Possible causes:

- The inlet air pressure may be lower than 2.5 bar. Don't exceed 4 bar max. in adjustment
- The pressure gauge filter may be chocked
- The air supply may be cut off
- The air compressor may be faulty

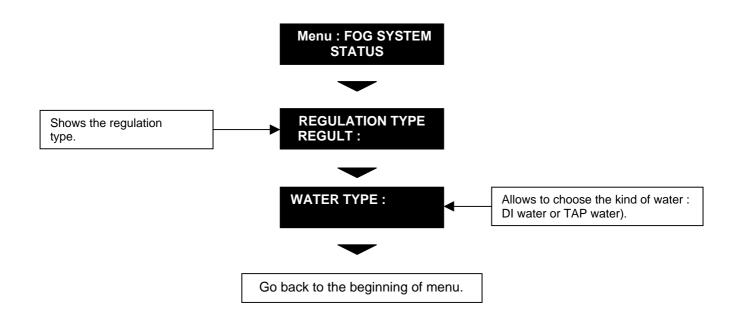
### **User information menu**

Caution : to scroll the menu 👚 🌉 , press ? key once 🚛 to change menu



### **HUMIDIFIER STATUS MENU**

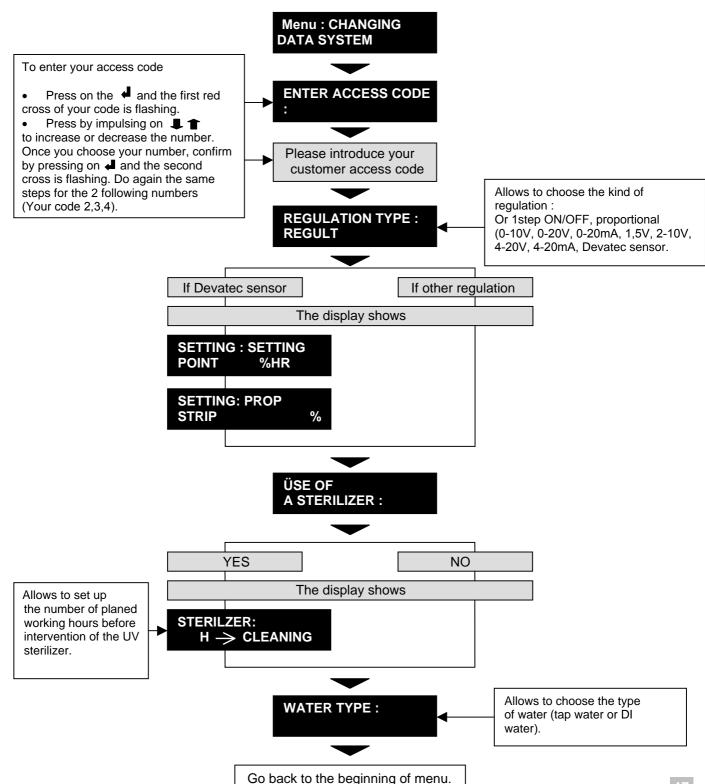
Caution : to scroll the menu 👚 🎩 , press ? key once 🚛 to change menu



### FogSystem S nozzle in Al

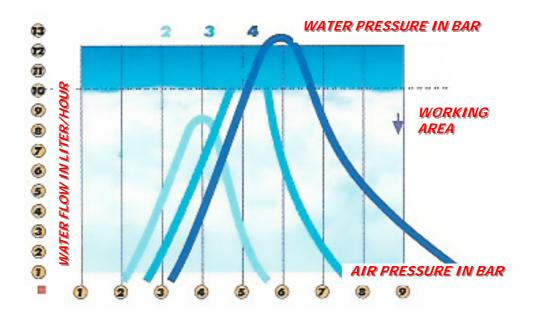
### Changing data menu (customer)

Caution: to scroll the menu pressing \_\_\_\_\_ , an impulse at any time on \_\_\_\_ allows you to change menu.



### **Consumptions**

### Atomisation curve:



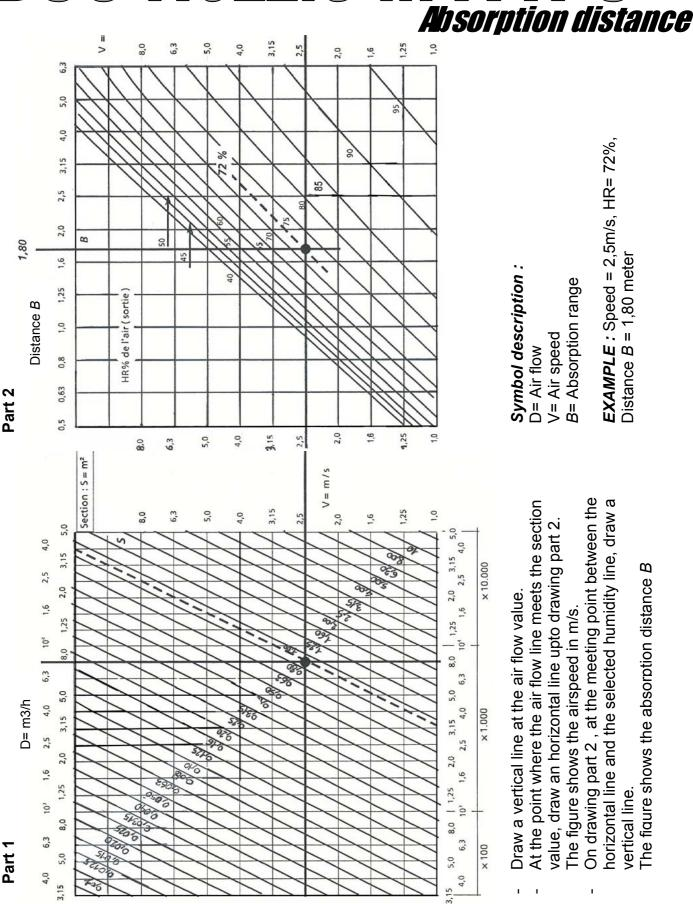
### Compressed air consumption per nozzle

Air pressure	Water pressure (in bar)					
(in bar)	1 (b)	2 (b)	3 (b)	4 (b)	5(b)	
2 (b)	68 L/min 4,08 m3/h					
3 (b)		78 L/min 4,68 m3/h				
4 (b)			80 L/min 4,80 m3/h			
5 (b)				88 L/min 5,25 m3/h		
6 (b)					98 L/min 5,88 m3/h	



Air pressure must be 1 bar higher than water pressure

## FogSystem



# Symbol description:

D= Air flow

**EXAMPLE**: Speed = 2.5m/s, HR= 72%, Distance B = 1,80 meter

The figure shows the absorption distance B

vertical line.

On drawing part 2, at the meeting point between the horizontal line and the selected humidity line, draw a

At the point where the air flow line meets the section

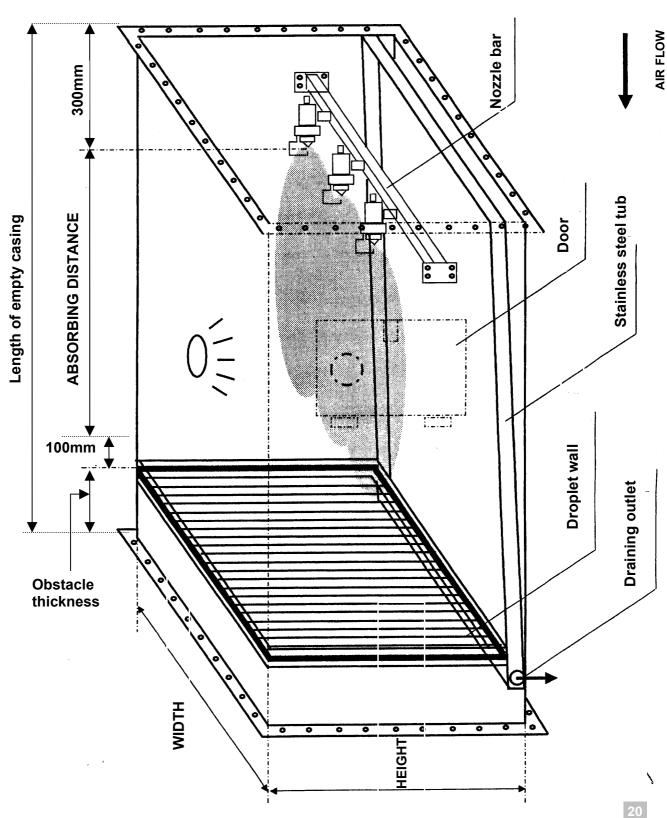
Draw a vertical line at the air flow value.

value, draw an horizontal line upto drawing part 2.

The figure shows the airspeed in m/s.

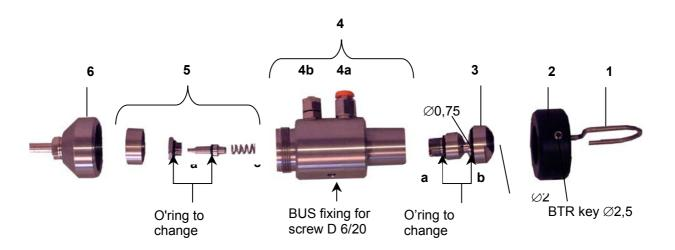
B= Absorption range V= Air speed

### Absorbtion distance



### Nozzle maintenance

### Splitted view:



### Nomenclature:

- 1 Resonator
- 2 Ring
- 3 Jet spray + o'ring: a (7,65X1,78) + b (14X1,78). (Gasket per 10)
- 4 Main body. 4a et 4b= raccords air/eau 4-6 1/8
- 5 –Needle+seat+spring+piston+gasket a (7,65X1,78) + c (3,68X1,78). (Joints par lot de 10)
- 6 Back body

### Cleaning: (Only with hard water)


Is it recommended to change the gasket of the jet spray(3) and of the needle (5), to clean the resonator(1) and also the holes diam 2mm and diam 0.75 mm of the jet spray(3).



Proceed as follows to clean the jet spray (page 22).

### Nozzle maintenance

### Maintenance of the jet spray: (with hard water only)

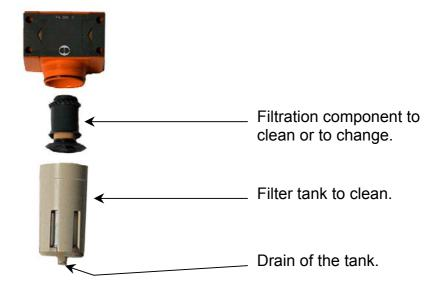


### Maintenance of the main body: (with hard water only)



### Filters maintenance







Drain of the tank. \_

### Air filter unlock key :



Water treatment

### Water treatment for compressed air and water humidification system

Humidification by compressed air/water has the drawback to make a dust deposit from the the mineral salts in the premises or on the products when used with heavy or softened waters.

### Mineral salts must be eliminated before they enter the humidifier.

To demineralize water, you can use a demineralizing resins process or a membrane filtering one.

The initial investment is quite the same, but the exploitation cost with ion exchanging resins is prohibitive, whereas it is trivial with the membrane filtering.

For instance, a humidifier with a water maximum flow of 60 litres per hour needs about 600 litres a day on average, that is to say 219 m3 per year in order to maintain a 55% hygrometric rate.

In Paris, the water mineralization is about 40°F (400-700uSiemens). To demineralize 219 m3 at 40° F, you have to saturate 4.380 litres of resins and the regeneration would aproximatively cost € 11200. Indeed, the price of regenerating products, caustic soda and hydrochloric acid explain why this method is almost discontinued today.

With the membrane filtering, the annual explotation cost is about € 800 and mainly comes from the changing of pre-filters and membranes.

Another advantage of this process is that **the produced water is absolutely sterile** which is not the case in the exchanging resins system. What is more, the rejected water needs no neutralisation and does not pollute which is not the case when demineralizing with resins.

Your choice will be function of the humidifier maximum flow rate per hour. Moreover, the TH of the water to treat must be known because if it exceeds 20°F, you must schedule a softening imperatively to scheduled a softening post above, in order to protect the membranes of the unit in order to protect the membranes of the osmosers.

### Water treatment

### Standard anti-bacteria system:

When the water supply is shut off or when the regulation is stopped, some air is injected into water pipes to drain out all the piping and the nozzles.

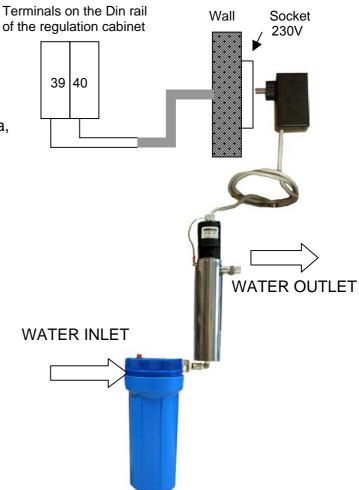
### UV sterilizer :

The ultraviolet rays are able to destroy bactera, virus and other pathogenic microorganisms. Single light ultraviolet sterilizer with polished stainless steel chamber.

1µ pre-filtration necessary.

### Avantages of the UV sterilizer :

- Immediate bactericidal action.
- No tank in contact.
- No chemical product added.
- No alteration of the water quality.
- Low cost maintenance.
- 7000 hours duration UV light.



Caution: Do not exceed the maximum output of the sterilizer

If a sample of water must be taken, you shoud:

- not exceed the max. output
- Use a sterile tank
- Drain where the sample has been taken

### devates







76550 Ambrumesnil Rue Saint Eloi - France

Tél: 33 (0)2 35 83 06 44 33 (0)2 35 83 03 86 Fax: 33 (0)235 85 36 72 www.devatec.com Email: export@devatec.com

Devatec reserves the right to amend without notice the specifications given in this document.

### International certification Homologation internationale

Our units **ELMC** or **FogSystem** are listed or in conformity with: Nos appareils **ELMC** ou **FogSystem** sont homologués ou certifiés aux normes suivantes :

Germany/Allemagne: TÜV

Austria/Autriche: ÖVE

U.K./Grande Bretagne: WRC

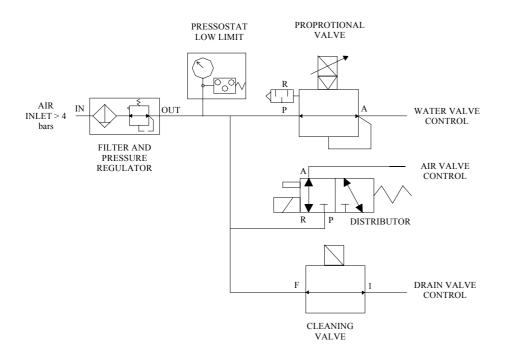
USA : UL Canada : CSA Europe : C.E. CE

Distributed by : Distribué par :

Edition: 24-08-06

Proportional regulation cabinet

### Pneumatical scheme:



Proportional regulation cabinet

Wiring scheme:

